Angle Power Strip



Slim Profile (APT Series) Slim profile Angle Power Strip with 15-amp tamper-resistant

single receptacles; custom options available



24" fixture shown in Satin Nicke with Grey receptacles APT24-4G-P-SN

ABOUT THE PRODUCT

- Slim profile: 1-1/2"
- 15-amp tamper-resistant single receptacles
- Available in standard and custom fixtures
- Custom options include: rocker switches, additional receptacles, and length
- Simple to install fully assembled fixture with wood screws and wall anchors (included)
- Designer finishes to blend with any décor
- UL listed

APPLICATIONS

Under cabinet

Offices and computer labs

Shops and garages

For additional application help and suggestions, call Design Services at 866-848-9094

CUSTOM OPTIONS

White (W).	APT-R-Color-15A	15-amp tamper- resistant receptacles to add to custom fixtures. Available in Black (B), Grey (G), or White (W).
APS-Switch-Color APS-Switch-Color Black (B), Grey (G), or White (W).	APS-Switch-Color	to add to custom fixtures. Available in Black (B), Grey (G), or



Ordering information

120-volt single receptacles, available in standard and custom fixture options Part Number Length Number of Receptacles

	g	
APT9-2Color-P-Finish-*Position	9" (229 mm)	2
APT12-2Color-P-Finish-*Position	12" (305 mm)	2
APT18-3Color-P-Finish-*Position	18" (457 mm)	3
APT24-4Color-P-Finish	24" (610 mm)	4
APT30-4Color-P-Finish	30" (762 mm)	4
APT36-4Color-P-Finish	36" (914 mm)	4
APT42-5Color-P-Finish	42" (1067 mm)	5
APT48-5Color-P-Finish	48" (1219 mm)	5
APT60-7Color-P-Finish	60" (1524 mm)	7
APT72-8Color-P-Finish	72" (1829 mm)	8

Custom lengths, receptacle placements, and optional rocker switch placement available. Contact Design Services at 866-848-9094

*Position indicates Left (L) or Right (R) side wire entry.

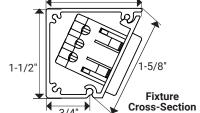
Blue indicates dealer choice: Color indicates receptacle color, and Finish indicates fixture finish color.

TECHNICAL INFORMATION

Input Voltage	120-volt AC	
Rating	cULus Listed	
Amps	15 amp	
Mounting	Wood screws and wall anchors (included)	
Wiring	12-gauge Romex for receptacles	
Environment	Dry locations	
Construction Material	Powder-coated aluminum	
Warranty	5 years	

AVAILABLE FINISH OPTIONS WITH COORDINATING RECEPTACLE COLOR







2"

Þ_

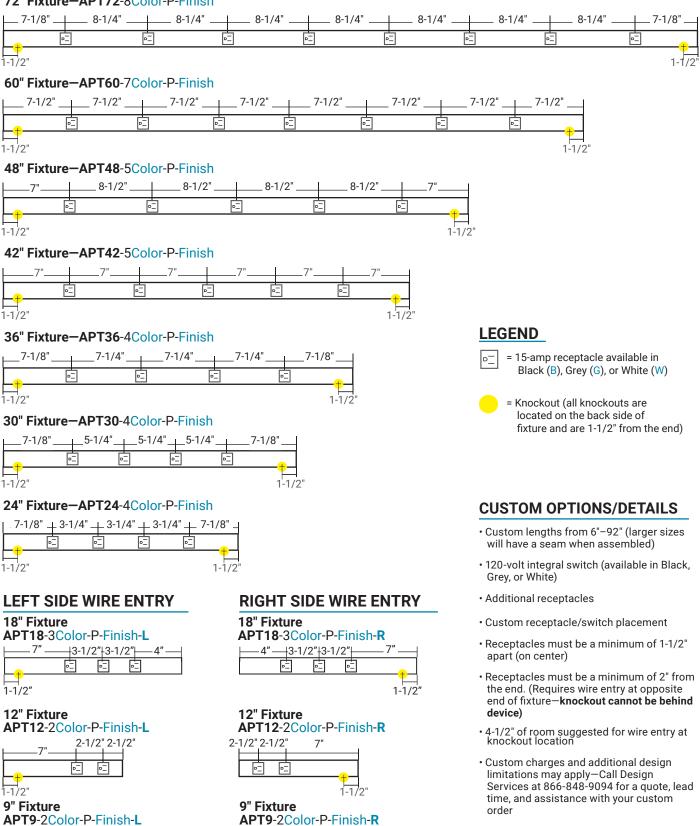
1-1/2"

Angle Power Strip APT Series

Power Products

Receptacle Placement (Under Cabinet Installed View)

72" Fixture-APT72-8Color-P-Finish



2"

Angle Power Strip USB-A Included (TR-USB Series)



Standard profile Angle Power Strip with 20-amp tamper-resistant duplex receptacles and 15-amp USB-A/receptacle combo device



2-1/4" 2-1/4" 2-1/2" Fixture 7/8" Cross-Section

ABOUT THE PRODUCT

- Low profile: 2-1/8"
- 20-amp tamper-resistant duplex receptacles
- 15-amp tamper-resistant USB-A/ receptacle combo device
- Available in standard fixtures only: see page 50 for a TR Series custom fixture
- Simple to install fully assembled fixture with wood screws and wall anchors (included)
- Designer finishes to blend with any décor
- UL listed

APPLICATIONS

Under cabinet

Offices and computer labs

Shops and garages

For additional application help and suggestions, call Design Services at 866-848-9094



Ordering information

120-volt duplex receptacles with USB-A/receptacle combo device included, available in standard fixture options

Length	Number of Combo/ USB Receptacles	Number of Duplex Receptacles
9" (229 mm)	1	
12" (305 mm)	1	
18" (457 mm)	1	1
24" (610 mm)	1	1
30" (762 mm)	1	1
36" (914 mm)	1	1
42" (1067 mm)	1	2
48" (1219 mm)	1	2
60" (1524 mm)	1	3
72" (1829 mm)	1	3
	9" (229 mm) 12" (305 mm) 18" (457 mm) 24" (610 mm) 30" (762 mm) 36" (914 mm) 42" (1067 mm) 48" (1219 mm) 60" (1524 mm)	LengthUSB Receptacles9" (229 mm)112" (305 mm)118" (457 mm)124" (610 mm)130" (762 mm)136" (914 mm)142" (1067 mm)148" (1219 mm)160" (1524 mm)1

USB device is always positioned on the left side.

Blue indicates dealer choice: Color indicates receptacle color and Finish indicates fixture finish color.

TECHNICAL INFORMATION

Input Voltage	120-volt AC	
Rating	cULus Listed	
Amps	15 amp	
Mounting	Wood screws and wall anchors (included)	
Wiring	12-gauge Romex for receptacles	
Environment	Dry locations	
Construction Material	Powder-coated aluminum	
Warranty	5 years	

AVAILABLE FINISH OPTIONS WITH COORDINATING RECEPTACLE COLOR

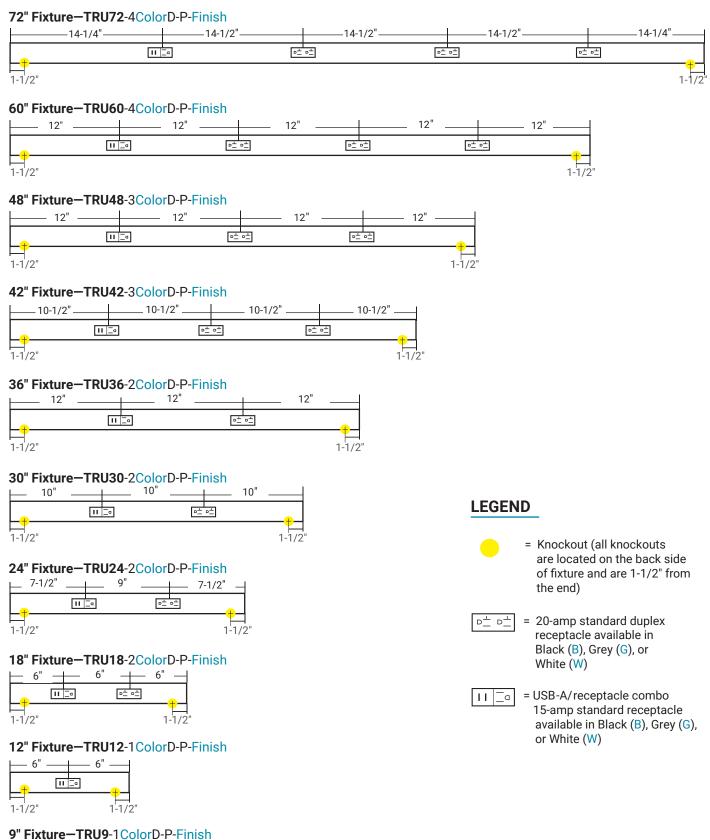


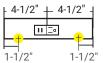


Angle Power Strip TR-USB Series

Power Products

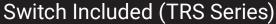
Receptacle Placement (Under Cabinet Installed View)





Customer Service: 800.445.6404 | Design Services/Tech Support: 866.848.9094 | DesignAndSupport@TaskLighting.com

Angle Power Strip





Cross-Section

7/8

Standard profile Angle Power Strip with 20-amp tamper-resistant duplex receptacles and 15-amp control switch



ABOUT THE PRODUCT

- Low profile: 2-1/8"
- 20-amp tamper-resistant duplex receptacles
- 15-amp switch included on each fixture for controlling lights and/or garbage disposal
- Available in standard fixtures only: see page 50 for TR Series for a custom fixture
- Simple to install fully assembled fixture with wood screws and wall anchors (included)
- Designer finishes to blend with any décor
- UL listed

APPLICATIONS

Under cabinet

Offices and computer labs

Shops and garages

For additional application help and suggestions, call Design Services at 866-848-9094

SWITCH DESCRIPTIONS

	TRO-CB-1P/REC-Color	Combination 15-amp single pole switch: 1/2 horsepower, 120-volt AC, 15-amp tamper-resistant receptacle
	TRO-DS-2SPS-Color	Dual 15-amp single pole switch: 1/2 horsepower at 120-volt AC. 12-amp max shared amperage between the switches
۸۷	SEMBLED	





Ordering information

120-volt duplex receptacles with switch included, available in standard fixture options

Part Number	Length	Number of Combo/ Switch Receptacles	Number of Duplex Switches	Number of Duplex Receptacles
TRS9-1Color-Finish	9" (229 mm)	1		
TRS12-1Color-Finish	12" (305 mm)	1		
TRS18-2Color-Finish-Switch	18" (457 mm)		1	1
TRS24-3Color-Finish-Switch	24" (610 mm)		1	2
TRS30-3Color-Finish-Switch	30" (762 mm)		1	2
TRS36-3Color-Finish-Switch	36" (914 mm)		1	2

Switch can be located on Left Side (LS) or Right Side (RS) of 18"-36" fixtures. Blue indicates dealer choice: Color indicates receptacle color, Finish indicates fixture finish color, and Switch indicates placement side of the switch installed.

TECHNICAL INFORMATION

Input Voltage	120-volt AC
Rating	cULus Listed
Amps	15 amp
Mounting	Wood screws and wall anchors (included)
Wiring	12-gauge Romex for receptacles
Environment	Dry locations
Construction Material	Powder-coated aluminum
Warranty	5 years

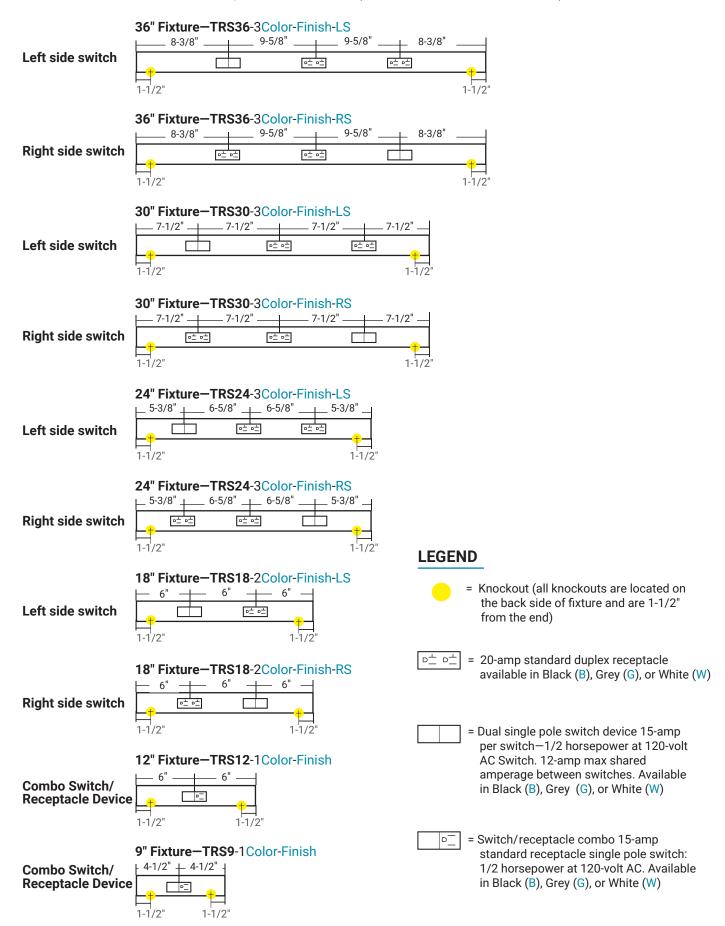
AVAILABLE FINISH OPTIONS WITH COORDINATING RECEPTACLE COLOR





Angle Power Strip TRS Series

Receptacle Placement (Under Cabinet Installed View)



Angle Power Strip

Duplex Receptacle (TR Series)



Standard profile Angle Power Strip with 20-amp tamper-resistant duplex receptacles; custom options available



2-1/4" 2-1/4" 2-1/2" Fixture 7/8" Cross-Section

ABOUT THE PRODUCT

- Low profile: 2-1/8"
- 20-amp tamper-resistant duplex receptacles
- Available in standard and custom fixtures
- Custom options include: USB ports, switches, phone jacks, cable jacks, data ports, HDMI ports, and more: see page 52 for more options
- Simple to install fully assembled fixture with wood screws and wall anchors (included)
- Designer finishes to blend with any décor
- UL listed

APPLICATIONS

Under cabinet

Offices and computer labs

Shops and garages

For additional application help and suggestions, call Design Services at 866-848-9094



Ordering information

120-volt duplex receptacles, available in standard and custom fixture options

Part Number	Length	Number of Receptacles	
TR9-1Color-P-Finish	9" (229 mm)	2	
TR12-1Color-P-Finish	12" (305 mm)	2	
TR18-2Color-P-Finish	18" (457 mm)	3	
TR24-2Color-P-Finish	24" (610 mm)	4	
TR30-2Color-P-Finish	30" (762 mm)	4	
TR36-2Color-P-Finish	36" (914 mm)	4	
TR42-3Color-P-Finish	42" (1067 mm)	5	
TR48-3Color-P-Finish	48" (1219 mm)	5	
TR60-4Color-P-Finish	60" (1524 mm)	7	
TR72-4Color-P-Finish	72" (1829 mm)	8	
Custom lengths, receptacle placements, and multiple custom options available.			

Contact Design Services at 866-848-9094

Blue indicates dealer choice: Color indicates receptacle color and Finish indicates fixture finish color.

TECHNICAL INFORMATION

Input Voltage	120-volt AC
Rating	cULus Listed
Amps	15 amp
Mounting	Wood screws and wall anchors (included)
Wiring	12-gauge Romex for receptacles
Environment	Dry locations
Construction Material	Powder-coated aluminum
Warranty	5 years

RECEPTACLE COLOR AND COORDINATING FINISH

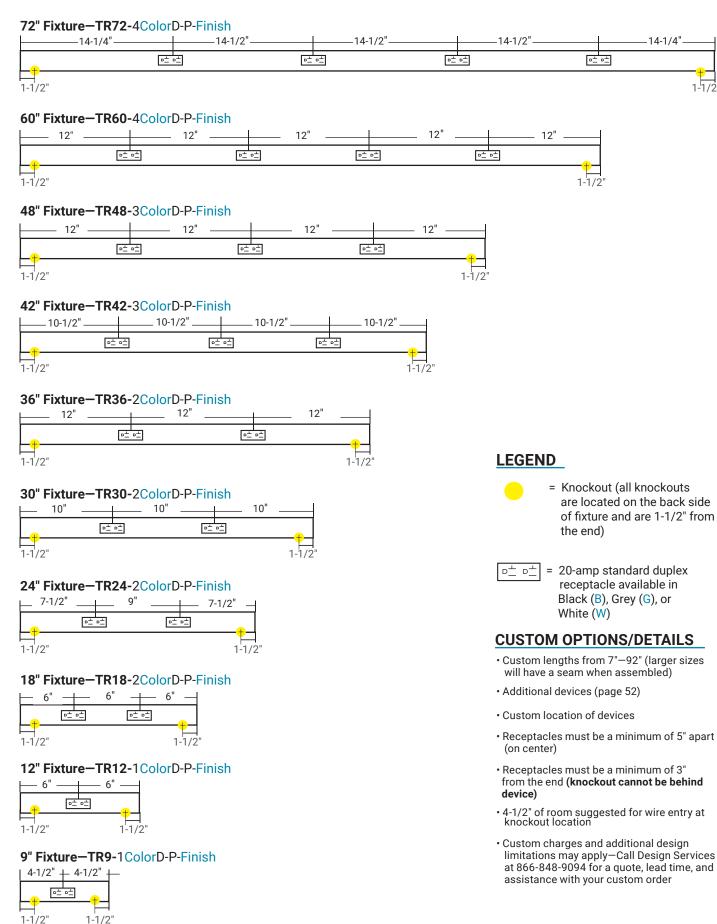




Angle Power Strip TR Series

Power Products

Receptacle Placement (Under Cabinet Installed View)





Duplex Receptacle (TR Series)

Custom Options

CUSTOM LENGTHS AND DEVICE OPTIONS

- Custom charges and additional design limitations may apply—Call Design Services at 866-848-9094
- Custom lengths to the 1/16" from 7"-90" (sizes over 90" are available but will have a seam showing)
- · Additional devices and placement options available
- 4-1/2" of room suggested for wire entry at knockout location
- Receptacles must be placed a minimum of 3" from each end of the fixture to the center of a receptacle and a minimum of 5" apart (from the center of one receptacle to the center of the next)



8''-

5''-

0 = Orange

3"-

SWITCH OPTIONS TO ADD

Part Number	Description	Color
T-T-1Z-WC-RF-Color	Tunable-white wireless on/off, dimming and white light temperature changing controller—ONLY compatible with tunable-white lighting products	BK, GR, WT
T-Q-1Z-WC-RF-Color	1-Zone Uno wireless on/off and dimming controller	BK, GR, WT
T-Q-2Z-WC-RF-Color	2-Zone Duo wireless on/off and dimming controller	BK, GR, WT
T-Q-4Z-WC-RF-Color	4-Zone Quattro wireless on/off and dimming controller	BK, GR, WT
T-C-RGBWC-RF-Color	Multi-color RGB wireless on/off, dimming, and color changing controller	BK, GR, WT
TRO-SPS-Color	Decora single-pole rocker switch	BK, GR, WT
TRO-SPS-20A-Color	Decora single-pole rocker switch	B, G, W
TRO-3WS-Color	Decora 20-amp 3-way rocker switch	B, G, W
TRO-3WS-20A-Color	Decora 20-amp 3-way rocker switch	B, G, W
TRO-4WS-Color	Decora 20-amp 4-way rocker switch	B, G, W
TRO-DS-2SPS-Color	Decora 20-amp double switch	B, G, W
TRO-DS-(2)3WS-Color	Decora 20-amp double switch with two 3-way	B, W
TRO-DS-1P/3P-Color	Decora 20-amp double switch with single-pole and 3-way	B, G, W
TRO-TS-3SPS-Color	Decora 20-amp double switch with single-pole and 3-way	B, W

3''-

5"



RECEPTACLE OPTIONS TO ADD

Part Number	Description	Color
TRO-15A-REC-Color	15-amp tamper-resistant duplex receptacle	B, G, W
TRO-20A-REC-Color	20-amp tamper-resistant duplex receptacle	B, G, W
TRO-HG-20-REC-Color	20-amp tamper-resistant, hospital grade duplex receptacle. Call for availability on Red (R) and Orange(O)	B, G, W, R, O
TRO-15A-REC	TRO-20A-REC	COLOR KEY B = Black G = Grey W = White R = Red

Customer Service: 800.445.6404 | Design Services/Tech Support: 866.848.9094 | DesignAndSupport@TaskLighting.com



Duplex Receptacle (TR Series)

Power Products

Custom Options

RECEPTACLE COMBO OPTIONS TO ADD

Part Number	Description	Color
TRO-USB/REC-Color	Combination 2.4-amp USB-A ports and 15-amp receptacle	B, G, W
TRO-CB-1P/REC-Color	Combination single-pole switch and 15-amp receptacle	B, G, W
TRO-CB-3P/REC-Color	Combination 3-way switch and 15-amp receptacle	B, G, W,
TRO-USB/REC	TRO-CB-IP/REC	

DATA CONNECTOR OPTIONS TO ADD

Part Number	Description	Color
TRO-CJ-Color	Decora-style cable jack, "F" style, for 75-Ohm coaxial cable	B, G, W
TRO-PJ-Color	Decora-style 6-conductor telephone jack	B, G, W
TRO-HDMI-Color	Decora HDMI port connector	W
TRO-C.J		

PORT FRAME OPTIONS TO ADD

TRO-CON-BLANK

Part Number	I	Description		Color
TRO-2Port-Color	D	cora insert for 2 snap-in connectors for voi	ce, data, & video	B, G, W
TRO-3Port-Color	D	cora insert for 3 snap-in connectors for voi	ce, data, & video	B, G, W
TRO-4Port-Color	D	cora insert for 4 snap-in connectors for voi	ce, data, & video	B, G, W
TRO-6Port-Color	D	cora insert for 6 snap-in connectors for voi	ce, data, & video	B, G, W



SNAP-IN DATA CONNECTOR OPTIONS TO ADD

Part Number	Description	Color
TRO-CON-Blank-Color	Blank insert used to cover up any unused opening in any port frames	B, G, W
TRO-CON-Blank-Color	Snap-in data cat6, 8-conductor channel rated connector. 250MHZ	B, G, W
TRO-CON-CJ-Color	Snap-in cable jack	B, G, W
TRO-CON-PJ-8-Color	8-conductor USOC voice grade phone (jack) connector	B, G, W
TRO-CON-HDMI-Color	HDMI feed through quick port connector	B, W

TRO-CON-CJ

TRO-CON-PJ

TRO-CON-HDMI

INTEGRAL POWER SUPPLIES USED WITH LED LIGHTING

TRO-CON-CAT6

Part Number	Description	
TRO-LPV-20W-12V	12-volt DC 20-watt LED power supply (use with wireless dimming system)	
TRO-LPV-35W-12V	12-volt DC 35-watt LED power supply (use with wireless dimming system)	COLOR KEY B = Black G = Grey W = White



Selecting Receptacle Style



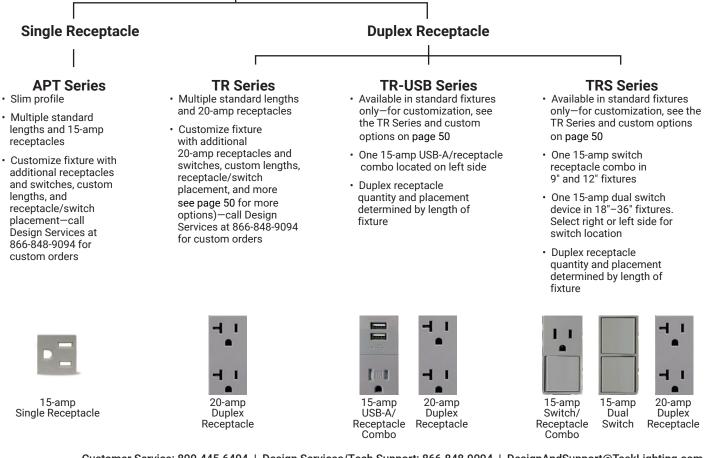
100

LOOKING FOR AN ANGLE POWER STRIP?

This selection guide will walk through how to select an Angle Power Strip perfect for any job. Don't see what you're looking for in the standard options? **Contact Design Services at 866-848-9094 or email DesignAndSupport@TaskLighting.com** for help on customizing a Slim Profile (APT Series) or Duplex Receptacle (TR Series) Angle Power Strip.

STEP 1 Do you want Single or Duplex Receptacles?

Things to keep in mind when selecting receptacle style: The Duplex Receptacle (TR Series) offers a wider variety of custom options.





Selecting Desired Fixture Length

Power Products



Select the desired standard length for the fixture

Things to keep in mind when selecting fixture length: Angle Power Strip Fixtures can be mounted two ways: flush under the cabinet or recessed under the cabinet reveal.





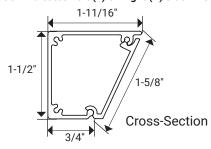


Scan to view sizing chart https://delivr.com/2axfm

APT Series

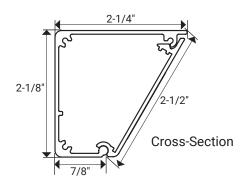
- 9" (229 mm) APT9-2Color-P-Finish-Position*
- 12" (305 mm) APT12-2Color-P-Finish-Position* 18" (457 mm) APT18-3Color-P-Finish-Position*
- **24**" (610 mm) **APT24-4**Color-P-Finish
- **30**" (762 mm) **APT30-4Color-P-Finish**
- **36**" (914 mm) **APT36-4Color-P-Finish**
- **42**" (1067 mm) **APT42**-5Color-P-Finish
- **42** (1007 mm) **APT42**-3COIOF-P-Finish **48**" (1219 mm) **APT48**-5Color-P-Finish
- **60**" (1524 mm) **APT60-7Color-P-Finish**
- 72" (1829 mm) APT72-8Color-P-Finish

*Position indicates Left (L) or Right (R) side wire entry



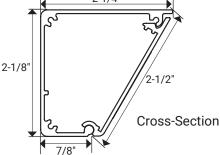
TRS Series

9" (229 mm) TRS9-1Color-Finish
12" (305 mm) TRS12-1Color-Finish
18" (457 mm) TRS18-2Color-Finish-Switch*
24" (610 mm) TRS24-3Color-Finish-Switch*
30" (762 mm) TRS30-3Color-Finish-Switch*
36" (914 mm) TRS36-3Color-Finish-Switch ³ *Switch indicates Left Side (LS) or Right Side (RS) switch location



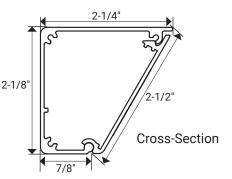
TR-USB Series

9" (229 mm) TRU9-1ColorD-P-Finish
12" (305 mm) TRU12-1ColorD-P-Finish
18" (457 mm) TRU18-2ColorD-P-Finish
24" (610 mm) TRU24-2ColorD-P-Finish
30" (762 mm) TRU30-2ColorD-P-Finish
36" (914 mm) TRU36-2ColorD-P-Finish
42" (1067 mm) TRU42-3ColorD-P-Finish
48" (1219 mm) TRU48-3ColorD-P-Finish
60" (1524 mm) TRU60-4ColorD-P-Finish
72" (1829 mm) TRU72-4ColorD-P-Finish
2-1/4"



TR Series

9" (229 mm) TR9-1ColorD-P-Finish
12" (305 mm) TR12-1ColorD-P-Finish
18" (457 mm) TR18-2ColorD-P-Finish
24" (610 mm) TR24-2ColorD-P-Finish
30 " (762 mm) TR30-2ColorD-P-Finish
36 " (914 mm) TR36 -2ColorD-P-Finish
42" (1067 mm) TR42-3ColorD-P-Finish
48" (1219 mm) TR48-3ColorD-P-Finish
60" (1524 mm) TR60-4ColorD-P-Finish
72" (1829 mm) TR72-4ColorD-P-Finish




Customer Service: 800.445.6404 | Design Services/Tech Support: 866.848.9094 | DesignAndSupport@TaskLighting.com



Finish Options with Coordinating Receptacle Color

STEP 3 Select the finish option with coordinating receptacle color

Things to keep in mind when selecting a finish: blend with backsplash color to reduce fixture visibility, coordinate with cabinet color, or match nearby hardware.





Easy Part Number Identification

Examples of Angle Power Strip part numbers

Things to keep in mind when selecting a finish: product options, described in Steps 1–3, are indicated in blue. Coordinating receptacle color must match fixture finish in Step 3, otherwise it is a custom fixture.

EXAMPLE APT PART NUMBER

Color

